

For Immediate Release May 22, 2020

Vesicular Stomatitis Virus in Texas Situational Update #3

AUSTIN, TX – Since May 8, 2020, the Texas Animal Health Commission (TAHC) has received 4 new reports of vesicular stomatitis virus (VSV) in Texas equine and cattle.

Confirmations since the last VSV situational update (May 8, 2020):

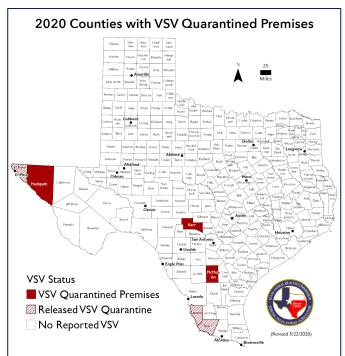
- Hudspeth County 1 new confirmed positive horse premises
- Kerr County 1 new confirmed positive horse premises
- McMullen County 1 new confirmed positive cattle premises
- Zapata County 1 new confirmed positive horse premises

The VSV-infected animals have been isolated on their individual premises and are being monitored by their veterinarians. The four premises will remain under TAHC quarantine until 14 days from the onset of lesions in the last affected animal on each premises.

VSV is a viral disease that primarily affects horses and cattle and occasionally swine, sheep, goats, llamas and alpacas. VSV can cause blisters and sores in the mouth and on the tongue, muzzle, teats or hooves of susceptible animals. Additional signs of infection include fever, drooling or frothing at the mouth, reluctance to eat, and lameness or laminitis if lesions develop around the coronary band. Lesions usually will heal in two or three weeks, and most animals recover with supportive care by a veterinarian.

VSV is spread by direct contact with infected animals or spread by insect vectors like black flies, sand flies and biting midges. Since the VSV infected cattle have not recently traveled, this could indicate that VSV-infected insects are the likely source of infection on these premises.

"If you suspect your animals have VSV, contact your private veterinarian immediately," said Dr. Andy Schwartz, State Veterinarian and TAHC Executive Director. "VSV outbreaks cause concern because signs can mimic those of foot-and-mouth disease (FMD), a highly contagious and dangerous foreign animal disease. A quick laboratory test can confirm it is VSV and help your veterinarian treat your livestock appropriately."



Texas	Confirmed Positive	Suspect	
County	Premises	Premises	
El Paso	1	0	
Hudspeth	1	0	
Kerr	1	0	
McMullen*	1	0	
Starr *	4	0	
Zapata *	2	0	
* Bovine have been confirmed with VSV in these counties.			
Premises = a case; a location			



Outbreak Summary

The United States 2020 VSV outbreak began on April 13, 2020, when NVSL confirmed the first VSV-positive premises in New Mexico. Since that time, VSV has been confirmed in Arizona and Texas. The first case of VSV in Texas was confirmed in an El Paso County horse. Since that time, the virus has been confirmed in Kerr, Hudspeth, McMullen, Starr, and Zapata counties. For VSV history and past TAHC updates <u>click here</u>.

Prevention

Even with the best defensive measures, VSV can infect a herd. However, these tips may help protect livestock:

- Control biting flies (fly spray, fly traps, maintaining clean pens, etc.).
- Keep equine animals stalled or under a roof to reduce exposure to flies.
- Feed and water stock from their individual buckets.
- Do not visit a ranch that's under quarantine for VSV. Wait until the animals have healed.
- Restrict nose-to-nose contact between horses and cattle from other premises.
- Clean and disinfect tack and equipment between uses.

If You Suspect Infection

- 1. Call your private veterinarian immediately.
- 2. Separate affected horse(s) or cattle from all healthy animals on the property.
- 3. Handle all healthy animals before sick animals. After handling sick animals make sure to wash and disinfect your hands and boots, if possible, change and wash your clothes as well.

Some states and other countries may restrict movement of, or impose additional requirements for Texas equine, cattle, or other susceptible animals entering their jurisdiction because of the confirmed cases of VSV. Before moving livestock, contact the <u>state of destination</u> for entry requirements. For international export information, contact the USDA, Veterinary Services Austin office at (301) 851-3300 option 2.

The TAHC will send out updates upon receiving new VSV confirmations. <u>Click here</u> to sign up for the equine email list to receive the VSV updates to your inbox. All cases will be reported to the Equine Disease Communication Center. To view the USDA 2020 VSV situation reports <u>click here</u>.

Veterinary Guidance

If you suspect a client's animal is infected with VSV, contact your <u>TAHC Region Office</u> for procedures, required paperwork and important sample submission information.

For more information about VSV and preventative measures, visit the links below:

- TAHC Fact Sheet: https://www.tahc.texas.gov/news/brochures/TAHCFactsheet_VesicularStomatitis.pdf
- Equine Biosecurity Guidance: <u>https://www.tahc.texas.gov/news/brochures/TAHCBrochure_BiosecurityEquine.pdf</u>
- USDA VSV Webpage: <u>https://www.aphis.usda.gov/aphis/ourfocus/animalhealth/animal-disease-information/equine/vsv/vesicular-stomatitis</u>

The Texas Animal Health Commission (TAHC) was established in 1893 as the Livestock Sanitary Commission and charged with protecting the state's domestic animals "from all contagious or infectious diseases of a malignant character." TAHC remains true to this charge while evolving with the times to protect the health and marketability of all Texas livestock and poultry. Learn more about the TAHC by visiting <u>www.tahc.texas.gov.</u>



For Immediate Release May 8, 2020

Vesicular Stomatitis Confirmed in Cattle Along Texas-Mexico Border Situational Update #2


AUSTIN, TX – Since last week, vesicular stomatitis virus (VSV) has been detected in cattle on one Zapata County premises and two Starr County premises. Testing at the USDA Foreign Animal Disease Diagnostic Laboratory confirmed the virus as the New Jersey serotype, which is the same serotype found in previously reported VSV positive horses in Starr County.

The cattle were tested on the individual premises after the owners observed lesions and contacted their veterinary practitioners. The cattle have been isolated on the premises and are being monitored. The three premises will remain under Texas Animal Health Commission (TAHC) quarantine until 14 days from the onset of lesions in the last affected animal on each premises.

Vesicular stomatitis is a viral disease that primarily affects horses and cattle and occasionally swine, sheep, goats, llamas and alpacas. VSV can cause blisters and sores in the mouth and on the tongue, muzzle, teats or hooves of susceptible animals. Additional signs of infection include fever, drooling or frothing at the mouth, reluctance to eat, and lameness or laminitis if lesions develop around the coronary band. Lesions usually will heal in two or three weeks, and most animals recover with supportive care by a veterinarian.

VSV is spread by direct contact with infected animals or spread by insect vectors like black flies, sand flies and biting midges. Since the VSV infected cattle have not recently traveled, this could indicate that VSV-infected insects are the likely source of infection on these premises.

"If you suspect your animals have VSV, contact your private veterinarian immediately," said Dr. Andy Schwartz, State Veterinarian and TAHC Executive Director. "VSV outbreaks



2020 Texas VSV Summary				
Texas	Confirmed	Suspect		
County	Positive Premises	Premises		
El Paso	1	0		
Starr *	4	0		
Zapata *	1	0		
* Bovine have been confirmed with VSV in these counties.				
Premises = a case; a location				

cause concern because signs can mimic those of foot-and-mouth disease (FMD), a highly contagious and dangerous foreign animal disease. A quick laboratory test can confirm it is VSV and help your veterinarian treat your livestock appropriately."

Outbreak Summary

The United States 2020 VSV outbreak began on April 13, 2020, when NVSL confirmed the first VSV-positive premises in New Mexico. Since that time, VSV has been confirmed in Arizona and Texas. The first case of VSV in Texas was confirmed in an El Paso County horse. Since that time, the virus has been confirmed in both equine and cattle in Starr County, and cattle in Zapata County. For VSV history and past TAHC updates <u>click here</u>.



Prevention

Even with the best defensive measures, VSV can infect a herd. However, these tips may help protect livestock:

- Control biting flies (fly spray, fly traps, maintaining clean pens, etc.).
- Keep equine animals stalled or under a roof to reduce exposure to flies.
- Feed and water stock from their individual buckets.
- Do not visit a ranch that's under quarantine for VSV. Wait until the animals have healed.
- Restrict nose-to-nose contact between horses and cattle from other premises.
- Clean and disinfect tack and equipment between uses.

If You Suspect Infection

- 1. Call your private veterinarian immediately.
- 2. Separate affected horse(s) or cattle from all healthy animals on the property.
- 3. Handle all healthy animals before sick animals. After handling sick animals make sure to wash and disinfect your hands and boots, if possible, change and wash your clothes as well.

Some states and other countries may restrict movement of, or impose additional requirements for Texas equine, cattle, or other susceptible animals entering their state because of the confirmed cases of VSV. Before moving livestock, contact the <u>state of destination</u> for entry requirements. For international export information, contact the USDA, Veterinary Services Austin office at (301) 851-3300 option 2.

The TAHC will send out updates upon receiving new VSV confirmations. <u>Click here</u> to sign up for the equine email list to receive the VSV updates to your inbox. All cases will be reported to the Equine Disease Communication Center. To view the USDA 2020 VSV situation reports <u>click here</u>.

Veterinary Guidance

If you suspect a client's animal is infected with VSV, contact your <u>TAHC Region Office</u> for procedures, required paperwork and important sample submission information.

For more information about VSV and preventative measures, visit the links below:

- TAHC Fact Sheet: https://www.tahc.texas.gov/news/brochures/TAHCFactsheet_VesicularStomatitis.pdf
- Equine Biosecurity Guidance: <u>https://www.tahc.texas.gov/news/brochures/TAHCBrochure_BiosecurityEquine.pdf</u>
- USDA VSV Webpage: <u>https://www.aphis.usda.gov/aphis/ourfocus/animalhealth/animal-disease-information/equine/vsv/vesicular-stomatitis</u>

###

The Texas Animal Health Commission (TAHC) was established in 1893 as the Livestock Sanitary Commission and charged with protecting the state's domestic animals "from all contagious or infectious diseases of a malignant character." TAHC remains true to this charge while evolving with the times to protect the health and marketability of all Texas livestock and poultry. Learn more about the TAHC by visiting <u>www.tahc.texas.gov.</u>



For Immediate Release April 30, 2020

Vesicular Stomatitis Confirmed in El Paso County Horse Situational Update #1

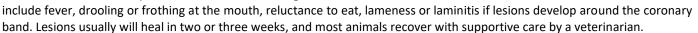
AUSTIN, TX – Vesicular stomatitis virus (VSV) has been confirmed in one horse on an El Paso County premises. This confirmation marks the third case of VSV in Texas this year.

The horse was tested after the owner observed lesions and contacted their veterinary practitioner. The horse has been isolated on the premises and is being monitored. The El Paso site will remain under state quarantine until 14 days from the onset of lesions in the last affected animal on the premises.

"VSV is spread by direct contact with infected animals or spread by insect vectors like black flies, sand flies, and biting midges," said Dr. Andy Schwartz, TAHC Executive Director. "An epidemiological investigation is underway on the VSV-positive premises to identify the means for disease transmission."

It is important to note, the National Veterinary Services Laboratories (NVSL) confirmed the VSV virus as the Indiana serotype. This is a different strain from the Starr County confirmation; however, it is the same strain of VSV that has been confirmed in horses in the nearby Las Cruces, New Mexico area. Since the VSV infected horse has not recently traveled, this could indicate that VSV-infected insects are the likely source of infection on this premises.

Vesicular stomatitis is a viral disease that primarily affects horses and cattle and occasionally swine, sheep, goats, llamas, and alpacas. VSV can cause blisters and sores in the mouth and on the tongue, muzzle, teats or hooves of susceptible animals. Additional signs of infection




Prevention

Even with the best defensive measures, VSV can infect a herd. However, these tips may help protect livestock:

- Control biting flies (fly spray, fly traps, maintaining clean pens, etc.).
- Keep equine animals stalled or under a roof to reduce exposure to flies.
- Feed and water stock from their individual buckets.
- Don't visit a ranch that's under quarantine for VSV. Wait until the animals have healed.
- Restrict nose-to-nose contact between horses from other premises.
- Clean and disinfect tack and equipment between uses.

If You Suspect Infection

- 1. Call your private veterinarian immediately.
- 2. Separate affected horse(s) from all healthy horses on the property.
- 3. Handle all healthy animals before sick animals. After handling sick animals make sure to wash and disinfect your hands and boots, if possible, change and wash your clothes as well.



2020 Texas VSV Summary			
Texas County	Confirmed Positive Premises	Suspect Premises	
El Paso	1	0	
Starr	2	0	



Some states and other countries may restrict movement of, or impose additional requirements for equine or other susceptible animals coming from states having known cases of VSV. Before moving livestock, contact <u>the state of destination</u> for their requirements. For international export information, contact the USDA, Veterinary Services Austin office at (301) 851-3300 option 2.

The TAHC will send out updates upon receiving new VSV confirmations. <u>Click here</u> to sign up for the equine email list to receive the VSV updates to your inbox. All cases will be reported to the Equine Disease Communication Center. For VSV history and past TAHC updates click here. To view the USDA 2020 VSV situation reports click here.

The United States 2020 VSV outbreak began on April 13, 2020, when NVSL confirmed the first VSV-positive premises in New Mexico. Arizona and Texas subsequently broke with VSV cases.

Veterinary Guidance

If you suspect a client's animal is infected with VSV, contact your <u>TAHC Region Office</u> for procedures, required paperwork, and important sample submission information.

For more information about VSV and preventative measures, visit the links below:

- TAHC Fact Sheet: <u>https://www.tahc.texas.gov/news/brochures/TAHCFactsheet_VesicularStomatitis.pdf</u>
- Equine Biosecurity Guidance: https://www.tahc.texas.gov/news/brochures/TAHCBrochure_BiosecurityEquine.pdf
- USDA VSV Webpage: https://www.aphis.usda.gov/aphis/ourfocus/animalhealth/animal-disease-information/equine/vsv/vesicular-stomatitis

###

The Texas Animal Health Commission (TAHC) was established in 1893 as the Livestock Sanitary Commission and charged with protecting the state's domestic animals "from all contagious or infectious diseases of a malignant character." TAHC remains true to this charge while evolving with the times to protect the health and marketability of all Texas livestock and poultry. Learn more about the TAHC by visiting <u>www.tahc.texas.gov</u>.



For Immediate Release April 24, 2020


Vesicular Stomatitis Detected in Starr County Horses First Cases of VSV in Texas This Year

AUSTIN, TX – Vesicular stomatitis virus (VSV) was confirmed in horses on two Starr County premises on April 23, 2020. The National Veterinary Services Laboratories (NVSL) confirmed the virus as the New Jersey serotype. These confirmations mark the first cases of VSV in Texas this year.

The horses were tested after the individual owners observed lesions on the horses' muzzles and contacted their veterinary practitioners. The animals are being monitored and the premises will remain under state quarantine until 14 days from the onset of lesions in the last affected animal on the premises.

"VSV is spread by direct contact with infected animals or spread by insect vectors like black flies, sand flies, and biting midges," said Dr. Andy Schwartz, TAHC Executive Director. "The epidemiological investigations on the VSV-positive premises indicate that VSV-infected insects are likely the source of infection on these premises. Biosecurity measures and vector mitigation have been instituted to reduce the spread of the virus."

Vesicular stomatitis is a viral disease that primarily affects horses and cattle and occasionally swine, sheep, goats, llamas, and alpacas. VSV can cause blisters and sores in the mouth and on the tongue, muzzle, teats or hooves of susceptible animals. Additional signs of infection include fever, drooling or frothing at the mouth, reluctance to eat, lameness or laminitis if lesions



develop around the coronary band. Lesions usually will heal in two or three weeks, and most animals recover with supportive care by a veterinarian.

Prevention

Even with the best defensive measures, VSV could infect a herd. However, these tips may help protect livestock:

- Control biting flies (fly spray, fly traps, maintaining clean pens, etc.).
- Keep equine animals stalled or under a roof to reduce exposure to flies.
- Feed and water stock from their individual buckets.
- Don't visit a ranch that's under quarantine for VSV. Wait until the animals have healed.
- Restrict nose-to-nose contact between horses from other premises.
- Clean and disinfect tack and equipment between uses.

If You Suspect Infection

- 1. Call your private veterinarian immediately.
- 2. Separate affected horse(s) from all healthy horses on the property.
- 3. Handle all healthy animals before sick animals. After handling sick animals make sure to wash and disinfect your hands and boots, if possible, change and wash your clothes as well.

Some states and other countries may restrict movement of, or impose additional requirements for equine or other susceptible animals from states having known cases of VSV. Before moving livestock, contact the state of destination for their requirements. Find the list of animal health departments <u>here</u>. For international export information, contact the USDA, Veterinary Services Austin office at (301) 851-3300 option 2.



The United States 2020 VSV outbreak began on April 13, 2020, when NVSL confirmed the first VSV-positive premises in New Mexico. Arizona and Texas subsequently broke with VSV cases which was confirmed by NVSL on April 22, 2020 (Cochise County, Arizona) and April 23, 2020 (Starr County, Texas).

TAHC will send out updates upon new confirmations. To receive email updates, <u>click here</u> to sign up for the Equine email list. All cases will be reported to the Equine Disease Communication Center. For VSV history and past TAHC updates <u>click here</u>. To view the USDA 2020 VSV situation reports <u>click here</u>.

Veterinary Guidance

If you suspect a client's animal is infected with VSV, contact your <u>TAHC Region Office</u> for procedures, required paperwork, and important sample submission information.

For more information about VSV and preventative measures, visit the links below:

- TAHC Fact Sheet: https://www.tahc.texas.gov/news/brochures/TAHCFactsheet_VesicularStomatitis.pdf.
- Equine Biosecurity Guidance: https://www.tahc.texas.gov/news/brochures/TAHCBrochure_BiosecurityEquine.pdf.
- USDA VSV Webpage: https://www.aphis.usda.gov/aphis/ourfocus/animalhealth/animal-diseaseinformation/equine/vsv/vesicular-stomatitis.

###

The Texas Animal Health Commission (TAHC) was established in 1893 as the Livestock Sanitary Commission and charged with protecting the state's domestic animals "from all contagious or infectious diseases of a malignant character." TAHC remains true to this charge while evolving with the times to protect the health and marketability of all Texas livestock and poultry. Learn more about the TAHC by visiting <u>www.tahc.texas.gov</u>.